

AfterMath EIS Data Import Procedure

This document describes how to import external electrochemical impedance spectroscopy (EIS) data into the Pine Research AfterMath Data Organizer software for analysis (e.g., circuit fitting, graphing). The procedure outlined herein is only valid on AfterMath versions 1.5.XXXX and later. Earlier versions of the software (i.e., 1.4.XXXX, 1.3.XXXX, or 1.2.XXXX) do not support EIS data generation, import, or analysis.

1. Background

AfterMath software contains many powerful tools for analyzing electrochemical impedance spectroscopy (EIS) data. Tabulated EIS data collected using a competitor's potentiostat, or otherwise generated and/or manually fabricated, may be imported into AfterMath quickly and easily. Once imported, analysis can be performed via a number of tools, most notably Circuit Fit or Kramers-Kronig. Imported and analyzed (fitted) data can then be saved, or exported if further analysis/manipulation by another software platform is required.

2. Import Procedure

2.1 Import External Data Option in File Menu

Click the File menu at the top left of the screen in AfterMath, then select the "Import External Data" option (see Figure 2-1). Alternately, the keystroke CTRL+I may be entered instead. A Multi-Column Data Import dialog box will open (see Figure 2-2). The default Data Specialization type for data import in AfterMath is "EIS" (which assumes frequency values in units of Hz); however, there are several other options in the dropdown menu, including "Mott-Schottky", and both "EIS" or "Mott-Schottky" where the frequency may be in logarithmic units. For the scope of this document, only the default "EIS" option will be considered.

A	terMath		-	- 0	×
Eile	<u>E</u> dit E <u>x</u> periments <u>A</u> nalyses	Help			
	New Archive Ctrl+N				
1	Open Archive Ctrl+O				
	Recent Archives	Home			
	Close Archive Ctrl+W				
	Save Archive Ctrl+S				
	Save Archive <u>A</u> s Ctrl+Shift+S	Perform an experiment Create a plot			
	Auto-close Archive Ctrl+Shift+W				
	Import PineChem files	Potentiostatic Electrochemicascopy			
	Import External Data Ctrl+I	Cyclic Voltammetry Cable Calibration			
	Export	Differential Pulse Voltammetry			
	Print Ctrl+P	Chronopotentiometry Chronoamperometry			
	Print preview Ctrl+Shift+P				
	Page set <u>u</u> p				
	E <u>x</u> it Ctrl+Q	Open an archive Pine interactive			
		Create empty archive Recently used archives:			
T	tome My Profile Instruments				



🖶 Multi-Column Data Ir	mport			_		×
Source Browse			Data Specialization:	EIS		~
Source Options	aders					
Delimiter:	Comma	🗹 Tab	Pipe ())		Load	
Data Preview						
Cancel			Clear		Impo	

Figure 2-2. Multi-Column Data Import Dialog Box in AfterMath

2.1.1 EIS Data Import via Copy/Paste

One option for importing EIS data into AfterMath is to simply copy and paste multiple columns of data directly into the dialog box. From the raw data file, copy the desired data columns onto the computer's clipboard, then rightclick in the dark gray section of the AfterMath Multi-Column Data Import dialog box and click "Paste" (see Figure 2-3).

The data will appear in the dialog box and AfterMath automatically assigns variables to each column in order based on the typical logical order for EIS data: Frequency (in Hz), Real Impedance (Zr, in Ω), -Imaginary Impedance (-Zi, in Ω), Impedance Magnitude (|Z|, in Ω), then Phase Angle (ϕ , in °) (see Figure 2-4). However, the dropdowns at the top of each column may be adjusted if the raw data columns do not agree with the default variable assignments.

	А	В	С	D	E		💀 Multi-Column Data	🛃 Multi-Column Data Import	🖳 Multi-Column Data Import	🛃 Multi-Column Data Import	🛃 Multi-Column Data Import 🦳 🗆	🐱 Multi-Column Data Import - 🗆	🐱 Multi-Column Data Import —	🗟 Multi-Column Data Import — 🗆	🐱 Multi-Column Data Import —
1	Freq	Zr	-Zi	Z	Phase	1	Source								
2	1000000	333.399	21.1905	334.071	-3.63677		Browse								
3	794328	333.181	24.4	ri - 11 - A	A [*] \$ - % , ⊟		Source Options	Source Options							
4	630957	333.475		I = 👌 - 🛕 -			Delimiter:								
5	501187	335.184	37.45 😭	Cut	c		Data Preview	Data Preview	Data Preview	Data Preview	Data Preview	Data Preview	Data Preview	Data Preview	Data Preview
6	398107	337.4	46.73 🗈	<u>С</u> ору	3579										
7	316228	340.496	57.67	Paste Options:	1314										
8	251189	346.06	71.41	Paste <u>S</u> pecial	.661										
9	199526	353.714	00.02	Smart <u>L</u> ookup	9754										
10	158489	366.065	106.3	<u>I</u> nsert Delete	2036										
11	125893	382.784		Clear Co <u>n</u> tents	2253					Paste	Paste	Paste	Paste	Paste	Paste
12	100000	406.817	144.8	<u>Q</u> uick Analysis Filter	5998										
13	79432.8	435.251	101 5	S <u>o</u> rt	3688										
14	63095.7	471.569	1/4.0	Insert Co <u>m</u> ment	2579										
15	50118.7	508.227	190 /	<u>F</u> ormat Cells Pic <u>k</u> From Drop-dow	n List548										
16	39810.7	544.337	177.1	Define N <u>a</u> me	0256										
17	31622.8	577.099	168.700	Hyperl <u>i</u> nk	-10.3011										
10	25119.0	601 951	150 /52	622.26	14 7400		Cancel	Cancel	Cancel	Cancel Clear	Cancel Clear I	Cancel Clear Inc	Cancel Clear Impr	Cancel Clear Impor	Cancel Clear Import

1. Copy tabulated data

2. Right-click and Paste in AfterMath

Figure 2-3. Copying and Pasting EIS Data into AfterMath

The list of options for any data column in the dialog box dropdowns includes the five previously-mentioned variables, as well as non-negated Imaginary Impedance (Zi) and <Ignore>, which can be used if additional columns are pasted that do not contain EIS data or are not needed. AfterMath will appropriately skip over any data column with a dropdown set to <Ignore>.

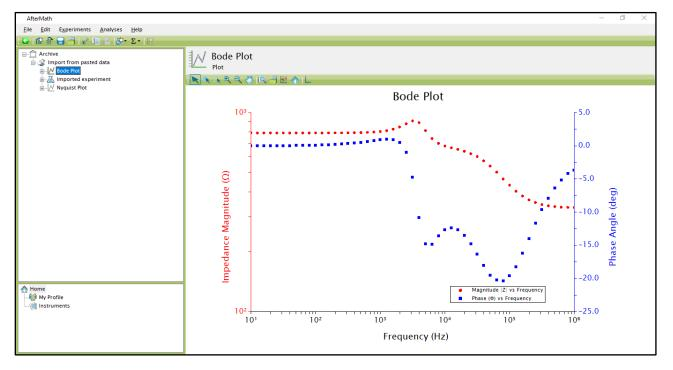
Units for each variable, regardless of their column order in the dialog box, must be as defined above. For example, if the Phase Angle is in units of radians, the raw data must first be converted to degrees before attempting to import. Otherwise, the imported data in AfterMath will be incorrect.

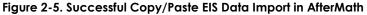
It is not necessary to have all five columns of EIS data for a successful import. Only three columns of EIS data are strictly necessary, though the specific variables for those columns are important. For example, a user may import Frequency, Real Impedance, and Imaginary Impedance (either negated or non-negated), and AfterMath will automatically calculate the respective columns for Impedance Magnitude and Phase Angle. Conversely, a user may import Frequency, Impedance Magnitude, and Phase Angle, and AfterMath will automatically calculate the respective columns for Impedance. Any other combination of variables is not currently supported by the Multi-Column Data Import feature in AfterMath.

Finally, once all necessary columns of EIS data have been pasted and variables appropriately assigned, click the "Import" button at the bottom right of the dialog box. A message will appear to indicate whether the import operation was successful or not. If the operation was successful, a new archive will appear in left tree structure of AfterMath with the imported data and automatically-generated Bode and Nyquist plots (see Figure 2-5). Additionally, the title of the imported data node will note the method of import. For example, for the previouslydescribed copy/paste method, the title will read "Import from pasted data" (see Figure 2-5). If the data is imported via CSV file, the title will instead note the filename associated with the EIS data (see Section 2.1.2 for instructions on CSV file import).

794328.23470000003 333.1807610000002 24.41100191 334.0738188999999 4.1903763 630957.3445000001 333.4751911000002 24.41100191 334.07381889999999 4.1903763 501187.2335999998 335.1843529999999 37.45209082000002 337.27023229999999 6.3755444 398107.1706000001 337.3997276000001 46.73278341000003 340.62079979999999 7.8857882 316227.766 340.49562809999998 57.67084598000003 345.3450437000002 9.6131392 251188.6431999999 346.0595799000002 71.419656029999999 353.35251540000002 11.660663 199526.23149999999 353.71371479999999 88.02933842000002 364.5031639 13.975384 158489.3192 366.0646947000002 106.376869 381.2078159000001 16.206454 125892.5412000001 382.7844660000001 126.0402942000001 403.0013687 18.225274 100000 406.8167335 144.859487 431.838078 19.59824 79432.823470000003 435.2507213000001 161.5984661 464.2814391 -20.368783 63095.734450000004 471.56859359999999)ata Import					×
First Now Contains Headers Delimiter: Comma Tab Pipe () Load Data Preview Image Image <thimage< th=""> Image Image<th></th><th></th><th>D</th><th>ata Specialization: EIS</th><th></th><th></th><th>~</th></thimage<>			D	ata Specialization: EIS			~
Data Preview Freq Zr -Zl IZI Phase Variable: Frequency (Hz) × Zr (Ω) × Zl (Ω) × Data Variable: Frequency (Hz) × Zr (Ω) × Zl (Ω) × Data 94328.23470000003 333.39860660000001 21.190456090000001 334.07134309999998 -3.636766 794328.23470000001 333.47519110000002 24.41100191 334.07381889999999 -4.1903762 630957.34450000001 333.47519110000002 30.1354741 334.8340632 -5.1636772 501187.23359999998 335.18435299999999 37.452090820000002 337.27023229999999 -6.3755442 398107.17060000001 337.39972760000001 46.732783410000003 340.62079979999999 -7.885782 16227.766 340.4956280999999 57.670845980000003 345.3450437000002 -11.60964 199526.23149999999 353.71371479999999 88.029338420000002 364.5031639 -13.975384 158489.3192 366.06469470000002 106.376869 381.20781590000001 -62.036473 <tr< th=""><th></th><th>ins Headers</th><th></th><th></th><th></th><th></th><th></th></tr<>		ins Headers					
Header (from file): Freq Zr $-Zl$ $ Z $ (Ω) \vee Φ (γ) Variable: Frequency (Hz) \vee Zr (Ω) \vee $-Zl$ (Ω) \vee $ Z $ (Ω) \vee Φ (γ) Image: Non-Strain Strain Str	Delimiter:	Comma	🗹 Tab	Pipe (I)			
Variable: Frequency (Hz) Zr (Ω) -Z (Ω) IZ (Ω) Φ () Variable: Frequency (Hz) Zr (Ω) -Z (Ω) IZ (Ω) Φ () Noncommon (100000 333.3986006000001 21.19045609000001 334.07134309999998 -3.636766 794328.2347000003 333.1807610000002 24.41100191 334.0738188999999 -5.163677 630957.3445000001 333.751911000002 30.1354741 334.8340632 -5.163677 501187.23359999998 35.1843529999999 37.45209082000002 337.27023229999999 -6.375544 398107.1706000001 337.397276000001 46.73278341000003 340.62079979999999 -7.885782 316227.766 340.4956280999999 57.67084598000003 345.3450437000002 -6.11393 251188.64319999999 353.71371479999998 88.02933842000002 364.5031639 -13.975384 199526.23149999999 353.71371479999998 88.029338420000001 403.0013687 -18.22527 100000 406.8167335 144.859487 431.838078 -19.599820 100000 406.8167335 144.859487 <td>Data Preview</td> <td></td> <td></td> <td></td> <td></td> <td></td> <td></td>	Data Preview						
100000 333.3986006000001 21.19045609000001 334.0713430999998 -3.636766 794328.2347000003 333.1807610000002 24.41100191 334.0738188999999 4.1903763 630957.3445000001 333.4751911000002 24.41100191 334.8340632 -5.1636772 501187.2335999998 35.1843529999999 37.45209082000002 337.27023229999998 -6.3755440 398107.1706000001 337.3997276000001 46.73278341000003 346.62079979999999 -7.885782 316227.766 340.4956280999999 57.67084598000003 345.3450437000002 -9.6131392 251188.6431999999 346.0595799000002 71.419656029999993 353.35251540000002 -11.660663 199526.2314999999 353.71371479999998 88.02933842000002 364.5031639 -13.975384 158489.3192 366.0646947000002 106.376869 381.2078159000001 -16.203643 100000 406.8167335 144.859487 431.838078 -19.59820 79432.82347000003 435.2507213000001 161.5984661 464.2814391 -20.368783 63095.734450000004 471.5685935999999	Header (from file):	Freq	Zr	-Zi	Z	Phase	^
794328.23470000003 333.18076100000002 24.41100191 334.07381889999999 4.1903763 630957.3445000001 333.47519110000002 30.1354741 334.8340632 -5.1636772 501187.2335999998 335.1843529999999 37.45209082000002 337.27023229999998 -6.3755444 398107.1706000001 337.3997276000001 46.73278341000003 340.62079979999999 -7.8857882 316227.766 340.4956280999999 57.67084598000003 345.3450437000002 -9.6131392 251188.64319999999 346.0595799000002 71.419656029999999 353.35251540000002 -11.660663 199526.23149999999 353.71371479999999 88.02933842000002 364.5031639 -13.975384 158489.3192 366.06469470000002 106.376869 381.2078159000001 -16.203643 125892.5412000001 382.78446600000001 126.0402942000001 403.0013687 -18.225274 100000 406.8167335 144.859487 431.838078 -19.59862 79432.823470000003 435.25072130000001 161.5984661 464.2814391 -20.368783 63095.734450000004 471.5685935	Variable:	Frequency (Hz) 🗸 🗸	Zr (Ω) 🗸	-Zi (Ω) 🗸	Z (Ω) ~	Φ(°)	
630957.34450000001 333.47519110000002 30.1354741 334.8340632 -5.1636772 501187.2335999998 335.1843529999999 37.45209082000002 337.27023229999998 -6.375544 398107.1706000001 337.3997276000001 46.73278341000003 340.6207997999999 -7.885782 316227.766 340.4956280999998 57.67084598000003 345.3450437000002 -9.613139 251188.6431999999 36.0595799000002 71.419656029999999 353.3525154000002 -11.66064 199526.2314999999 353.7137147999999 88.02933842000002 364.5031639 -13.975384 158489.3192 366.0646947000002 106.376869 381.2078159000001 -16.203643 125892.5412000001 32.7844660000001 126.0402942000001 403.0013687 -18.22574 10000 406.8167335 144.859487 431.83078 -19.59824 63095.734450000004 471.5685935999999 174.044521 502.61510000002 -20.257873 50118.72336000004 58.22677329999999 180.452332 539.3120596 -19.548044 39810.717060000003 54.33675899999997 <t< td=""><td>•</td><td>1000000</td><td>333.39860060000001</td><td>21.190456090000001</td><td>334.07134309999998</td><td>-3.6367661</td><td></td></t<>	•	1000000	333.39860060000001	21.190456090000001	334.07134309999998	-3.6367661	
501187.23359999998 335.18435299999999 37.45209082000002 337.27023229999998 66.375544 398107.1706000001 337.3997276000001 46.73278341000003 340.62079979999999 -7.8857882 316227.766 340.4956280999998 57.67084598000003 345.3450437000002 -9.6131392 251188.64319999999 346.0595799000002 71.419656029999999 353.3525154000002 -11.660962 199526.23149999999 353.71371479999999 88.02933842000002 364.5031639 -13.975384 158489.3192 366.0646947000002 106.376869 381.2078159000001 -16.203643 125892.5412000001 382.7844660000001 126.0402942000001 403.0013687 -18.225274 10000 406.8167335 144.859487 431.83078 -19.59824 63095.734450000004 471.5685935999999 174.044521 502.6613510000002 -20.257875 50118.72336000004 58.22677329999999 180.452332 539.3120596 -19.548044 39810.71706000003 544.33675089999997 177.1345695 572.4326634000002 -18.025597 31622.776600000001 577.098999199		794328.23470000003	333.1807610000002	24.41100191	334.07381889999999	-4.1903763	
398107.17060000001 337.39972760000001 46.73278341000003 340.62079979999999 -7.885782 316227.766 340.4956280999998 57.67084598000003 345.3450437000002 -9.6131333 251188.6431999999 346.059579000002 71.419656029999993 353.3525154000002 11.660963 199526.23149999999 353.71371479999999 88.02933842000002 364.5031639 -13.97538 158489.3192 366.0646947000002 106.376869 381.2078159000001 -16.203643 125892.5412000001 382.7844660000001 126.0402942000001 403.0013687 -18.225274 100000 406.8167335 144.859487 431.838078 -19.599824 63095.73445000004 471.5685935999999 174.044521 502.6613510000002 -20.257873 50118.72336000004 58.22677329999999 184.452332 539.3120596 -19.548044 39810.71706000003 544.33675089999997 177.1345695 572.4326634000002 18.025599 31622.776600000001 570.9989919999998 188.767583 601.27011560000005 -16.30199		630957.34450000001	333.47519110000002	30.1354741	334.8340632	-5.1636772	
316227.766 340.4956280999999 57.67084598000003 345.3450437000002 9.613133 251188.6431999999 346.0595799000002 71.41965602999999 353.3525154000002 11.660963 199526.2314999999 353.7137147999999 88.02933842000002 364.5031639 13.97538 158489.3192 366.0646947000002 106.376869 381.2078159000001 16.203643 125892.5412000001 382.7844660000001 126.0402942000001 403.0013687 18.225274 10000 406.8167335 144.859487 431.838078 19.599824 79432.82347000003 435.2507213000001 161.5984661 464.2814391 -20.368788 63095.73445000004 471.56859359999999 174.044521 502.6613510000002 -20.257873 50118.72336000004 58.22677329999999 180.452332 539.3120596 -19.548044 39810.71706000003 544.33675089999997 177.1345695 572.4326634000002 180.25599 31622.776600000001 570.9899919999998 188.767583 601.27011560000005 -16.30199		501187.23359999998	335.18435299999999	37.452090820000002	337.27023229999998	-6.3755446	
0102.000 010.0000 010.00000 010.00000 010.000000 010.000000 010.000000 010.000000 010.000000 010.000000 010.000000 010.000000 010.0000000 010.000000000000 010.0000000000000000000000000000000000		398107.17060000001	337.39972760000001	46.732783410000003	340.62079979999999	-7.8857882	2
199526.23149999999 353.71371479999999 88.02933842000002 364.5031639 -13.97584 158489.3192 366.0646947000002 106.376869 381.2078159000001 -16.203643 125892.5412000001 382.7844660000001 126.0402942000001 403.0013687 -18.225274 10000 406.8167335 144.859487 431.838078 -19.59824 79432.82347000003 435.2507213000001 161.5984661 464.2814391 -20.368783 63095.73445000004 471.56859359999999 174.044521 502.6613510000002 -20.257873 50118.72336000004 508.22677329999999 180.4523332 539.3120596 -19.548044 39810.71706000003 544.33675089999997 177.1345695 572.4326634000002 -80.25599 31622.77660000001 577.0989919999998 168.76583 601.27011560000005 -16.30199		316227.766	340.49562809999998	57.670845980000003	345.3450437000002	-9.6131393	
158489.3192 366.06469470000002 106.376869 381.2078159000001 -16.203643 125892.5412000001 382.7844660000001 126.0402942000001 403.0013687 -18.225274 10000 406.8167335 144.859487 431.838078 -19.599820 79432.82347000003 435.2507213000001 161.5984661 464.2814391 -20.368783 63095.73445000004 471.5685935999999 174.044521 502.6613510000002 -20.257873 50118.72336000004 508.22677329999999 180.452332 539.3120596 -19.548044 39810.71706000003 544.33675089999997 177.1345695 572.4326634000002 -18.025593 31622.77660000001 577.0989919999998 168.767583 601.27011560000005 -16.301095		251188.64319999999	346.05957990000002	71.419656029999999	353.3525154000002	-11.660965	
125892.5412000001 382.78446600000001 126.0402942000001 403.0013687 -18.2527 100000 406.8167335 144.859487 431.838078 -19.599820 79432.82347000003 435.2507213000001 161.5984661 464.2814391 -20.368783 63095.73445000004 471.5685935999999 174.044521 502.613510000002 -20.257873 50118.72336000004 508.22677329999999 180.4523322 539.3120596 -19.548044 39810.71706000003 544.3367508999999 177.1345695 572.43266340000002 -80.25599 31622.77660000001 577.09899919999998 168.767583 601.27011560000005 -16.301099		199526.23149999999	353.71371479999999	88.029338420000002	364.5031639	-13.975384	
100000 406.8167335 144.859487 431.838078 -19.59982 79432.82347000003 435.2507213000001 161.5984661 464.2814391 -20.368783 63095.73445000004 471.5685935999999 174.044521 502.6613510000002 -20.257873 50118.72336000004 508.22677329999999 180.452332 539.3120596 -19.548044 39810.71706000003 544.33675089999997 177.1345695 572.43266340000002 -18.02559 31622.77660000001 577.0989919999998 168.767583 601.27011560000005 -16.301095		158489.3192	366.0646947000002	106.376869	381.20781590000001	-16.203643	
79432.82347000003 435.2507213000001 161.5984661 464.2814391 -20.368783 63095.73445000004 471.5685935999999 174.044521 502.6613510000002 -20.257873 50118.72336000004 508.22677329999999 180.452332 539.3120596 -19.548044 39810.71706000003 544.3367508999999 177.1345695 572.4326634000002 -18.02559 31622.77660000001 577.0989991999998 168.767583 601.27011560000005 -16.301095		125892.54120000001	382.78446600000001	126.04029420000001	403.0013687	-18.225278	
63095.734450000004 471.56859359999999 174.044521 502.66135100000002 -20.257873 50118.723360000004 508.22677329999999 180.4523332 539.3120596 -19.548043 39810.71706000003 544.33675089999997 177.1345695 572.4326634000002 -18.025593 31622.77660000001 577.09899919999998 168.767583 601.27011560000005 -16.301095		100000	406.8167335	144.859487	431.838078	-19.599820	
50118.723360000004 508.22677329999999 180.4523332 539.3120596 -19.548043 39810.71706000003 544.33675089999997 177.1345695 572.4326634000002 -18.025593 31622.77660000001 577.09899919999998 168.767583 601.27011560000005 -16.301095		79432.82347000003	435.25072130000001	161.5984661	464.2814391	-20.368789	
39810.717060000003 544.33675089999997 177.1345695 572.43266340000002 -18.02559 31622.77660000001 577.09899919999998 168.767583 601.27011560000005 -16.301099		63095.734450000004	471.56859359999999	174.044521	502.6613510000002	-20.257879	
31622.776600000001 577.09899919999998 168.767583 601.27011560000005 -16.30109		50118.72336000004	508.22677329999999	180.4523332	539.3120596	-19.548048	
		39810.71706000003	544.33675089999997	177.1345695	572.4326634000002	-18.025591	
25118.864320000001 601.8509937 158.4530121 622.36000490000004 -14.749895		31622.77660000001	577.0989991999998	168.767583	601.27011560000005	-16.301099	
		25118.864320000001	601.8509937	158.4530121	622.36000490000004	-14.749899	
	2	10050 0001 40000000	011 7035010000001	140.00070000001	COD 2050005000000	10 470700	~

Figure 2-4. Pasted Five-Column EIS Data in AfterMath Import Dialog Box





2.1.2 EIS Data Import via CSV File

A second option for importing EIS data in AfterMath is via a Comma-Separated Values (CSV) file. Open the Multi-Column Data Import dialog box as previously-described (see Section 2.1 and Figure 2-1). Next, click the "Browse..." button, select the appropriate file from the file explorer window that appears, and click "Open". The computer location of the selected file will populate in the bar next to the "Browse..." button. Click the "Load" button to temporarily view the data in the file. If the selected file is of the correct format and tabulated data exists, AfterMath will load the columns of data into the Multi-Column Data Import dialog box (see Figure 2-6).

If the first row of values in the CSV file contains header text defining the column variables and/or units (typically for the user's identification purposes), AfterMath will automatically detect the presence of text, rather than numerical entries, and the box next to "First Row Contains Headers" will be checked (see Figure 2-6). This setting will allow AfterMath to ignore the first row and begin importing where the numerical data begins. Further, if the first row does contain numerical values, the user may still toggle this check box to ignore the first row of data if desired.

If necessary, the user may click the "Clear" button at the bottom to start the import process over. Additionally, if any other incorrect setting was initially chosen, the button that previously showed "Load" will change to read "Reload" and the file can be loaded again to temporarily view the data with the proper import settings. These clearing and loading options may be toggled and repeated any number of times without consequence. Once the user is satisfied with the visible data in the Multi-Column Data Import dialog box and the selected variables for each column (see Section 2.1.1 for discussion of variables and proper units), click the "Import" button. Similarly to the previous copy/paste procedure, a message will indicate a successful data import, a new archive will appear in the left tree structure, and Bode and Nyquist plots will be automatically generated. The imported data node title will indicate the name of the imported CSV file (see Figure 2-7).

Browse		Data Specialization: E	IS			~	Browse	\Users\Desktop\San	nple EIS Data (W	/ith He Data	Specialization:	EIS	
ource Options							Source Options						
First Row Con	ntains Headers						First Row Conta	ins Headers					
elimiter:	Comma Tab	Pipe ()			Load		Delimiter:	Comm	a 🗹 Tab	Pi	pe ())		Reload
ata Preview							Data Preview						
addrieview							Header (from file):	Freq	Zr	-Zi	IZI	Phase	
	🖳 Open					×	Variable:	Frequency (Hz)				Φ(") ~	
	$\leftarrow \rightarrow \land \uparrow \square$ > This PC >	Deskton >	νõ	Search Desk	ctop 🔎		•	1000000	333.3986006	21.19045609	334.0713431	-3.636766129	
		- contop	¥ U					794328.2347	333.180761	24.41100191	334.0738189	-4.190376326	
	Organize 👻 New folder							630957.3445	333.4751911	30.1354741	334.8340632	-5.163677262	
	Name	Date	Туре		Size			501187.2336	335.184353	37.45209082	337.2702323	-6.375544696	
	Documents	10/19/2018 2:22 PM	File folde	· ·				398107.1706	337.3997276	46.73278341	340.6207998	-7.885788254	
	Pictures	10/19/2018 2:22 PM	File folde					316227.766	340.4956281	57.67084598	345.3450437	-9.613139385	
	Sample EIS Data (With Headers		Microsoft	Excel C	4 KB			251188.6432	346.0595799	71.41965603	353.3525154	-11.66096586	
								199526.2315	353.7137148	88.02933842	364.5031639	-13.97538401	
								158489.3192	366.0646947	106.376869	381.2078159	-16.20364352	
								125892.5412	382.784466	126.0402942		-18.22527857	
								100000	406.8167335	144.859487	431.838078	-19.59982055	
						_		79432.82347		161.5984661		-20.36878986	
	File name:	✓ Con	nma-Separat	ed Values (CS	$v \sim$			63095.73445	471.5685936			-20.25787952	
								50118.72336		180.4523332			
			<u>O</u> pen	Cance				39810.71706		177.1345695			
								31622.7766	577.0989992			-16.30109989	
								25118.86432	601.8509937		622.3600049		
								19952.62315	621.7235812	149.0307333	639.3358826	-13.47979253	

1. Click Browse... and select file, then click Load button

2. Tabulated data appears with headers and variables

Figure 2-6. Importing EIS Data into AfterMath via CSV File

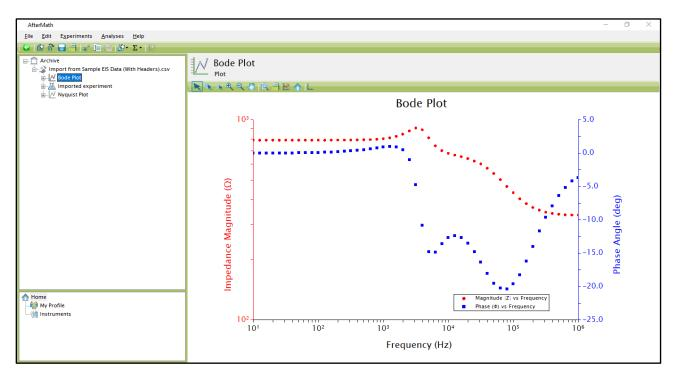


Figure 2-7. Successful CSV File EIS Data Import in AfterMath

3. Support

After reviewing the content of this document, please contact Pine Research Instrumentation should you have any issues or questions with regard to the use of the instrument, accessories, or software. Contact us anytime by the methods provided below.

Online

Our website has a contact form which allows technical support requests to be sent directly to Pine Research. Visit www.pineresearch.com/contact.

E-mail

Send an email to pinewire@pineresearch.com. This is the general sales email, and our team will ensure your email is routed to the most appropriate technical support staff available. Our goal is to respond to emails within 24 hours of receipt.

Phone

Our offices are located in Durham, NC in the eastern US time zone. We are available by phone Monday through Friday from 9 AM EST to 5 PM EST. You can reach a live person by calling +1 (919) 782-8320.